

Problem and Purpose

MICHIGAN STATE

VERS

Accurate crop simulation requires quality input information. One of the primary weather inputs needed to simulate evapotranspiration and plant biomass growth in crop models is the solar radiation reaching the Earth surface. Most developed country research sites record solar radiation as a part of weather data, but in developing countries the cost and expertise is often not available and less expensive approximations have to be made. In order to extend crop simulation models we need an improved procedure for estimating the daily flux of solar radiation that would be general and accurate throughout the earth when a minimum amount of critical information is available. The need for general method for estimating radiation from commonly available inputs has grown as spatial scope of research into soilplant-atmosphere-system has expanded from local, to regional, continental and global scales.

Results

Calculated daily transmissivity is depicted in Fig.1 along with the modeled clear day transmissivity using Eq.[3]. Tmax-Tmin(Tdiff) is used to estimate FCD using Eq[4]. To in Eq[4] varies with time and space. The Maximum and minimum To for ICRISAT is depicted in Figure.2. Long term mean monthly Tmax-Tmin values are subtracted from monthly averaged To value to obtain data for estimation of the annual variation in To (Fig.3.) which is used to estimate To. Simulated and measured radiation is compared in Fig.4. When the cumulative error was plotted (Fig.5), the bias at any time of the year was relatively small and the errors were mostly random. Testing the applicability of the Equation[1] with crop model like DSSAT shows no significant differences in estimating the yield and Evapotranspiration [Fig (6 and 7)].

Objectives

•To develop a generic Solar Radiation Generator for India

•Reducing the Minimum data set for crop simulation

Equations

Where

CDR = Clear day Radiation (MJ/m²)

FCD = Fraction of Clear day

$$CDR = ETR * CDT^{OAM}$$

[2]

[3]

[4]

Where

CDT= Clear day transmissivity OAM = Optical air mass determined using altitude as a function with reference to sea level pressure

CDT = 0.87 - 0.003 * Tmin

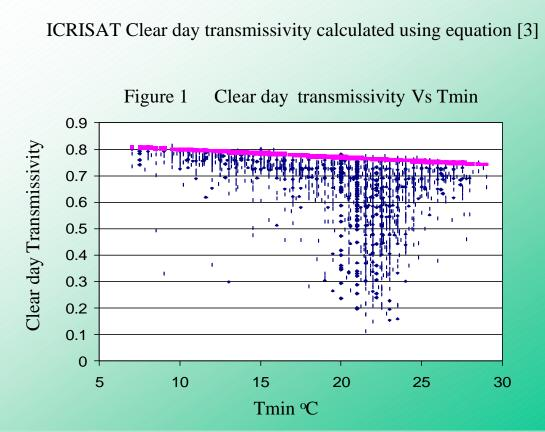
Tmin/max = Daily Minimum/Maximum Temperature in °C

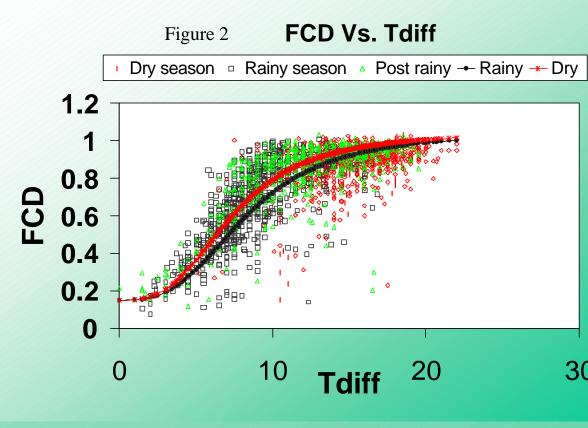
Tdiff = Tmax-Tmin

$$FCD = 1.05 - \frac{0.9}{1 + \underbrace{\mathbf{a}T_{diff}}_{T_0} \overset{\mathbf{\ddot{o}}}{\vdots}}$$

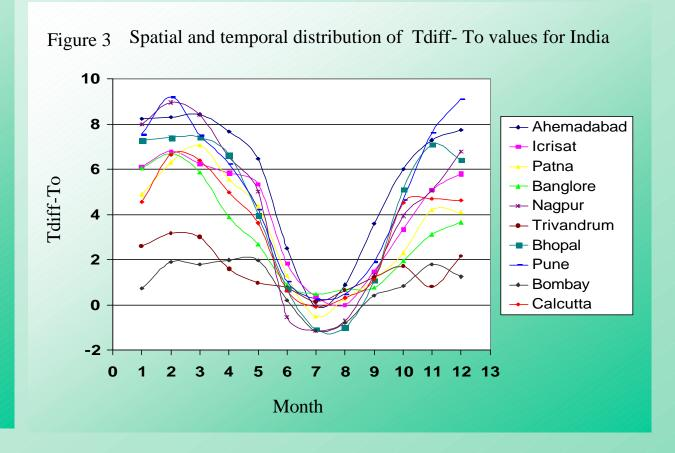
Where

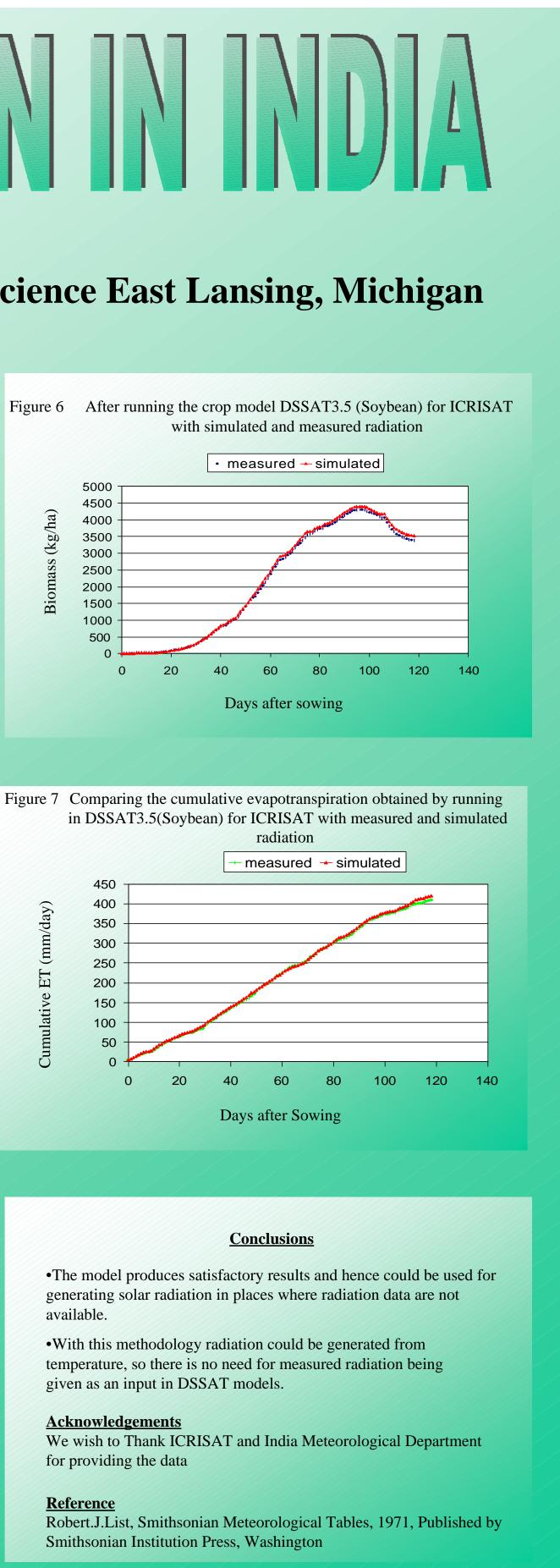
To = Inflection point temperature in ${}^{0}C$. To varies in space and time. It is calculated using quality solar data and mean monthy Tdiff





P.B. Ramkrishnan and J.T. Ritchie Department of Crop and Soil Science East Lansing, Michigan





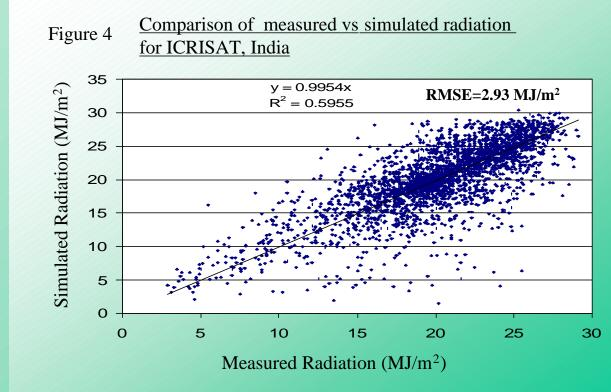
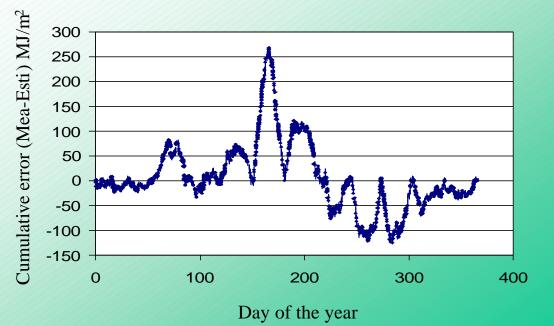


Figure 5

Cumulative daily values of measured minus estimated radiation at ICRISAT for 7 years of data





30